
Montessori at Home: A Practical Guide for Parents



Montessori at Home: A Practical Guide for Parents

by Tara Greaney

★ ★ ★ ★ ★ 4.5 out of 5 : English Language : 5797 KB File size Text-to-Speech : Enabled Screen Reader : Supported Enhanced typesetting: Enabled Word Wise : Enabled Print length : 124 pages Lending : Enabled



The Montessori method is a child-centered educational approach that emphasizes self-directed learning, exploration, and hands-on activities. It was developed by Dr. Maria Montessori, an Italian physician and educator, in the early 20th century. Montessori believed that children have an innate ability to learn and that they should be provided with an environment that supports their natural development.

The Montessori method has been shown to be effective in promoting children's cognitive, social, and emotional development. Children who attend Montessori schools have been found to have better academic outcomes, higher self-esteem, and stronger problem-solving skills than their peers who attend traditional schools.

While Montessori schools can provide a great environment for children to learn, they can also be expensive and not always accessible to everyone. Fortunately, it is possible to implement the Montessori method at home. This guide will provide parents with everything they need to know to get started.

Montessori Principles

The Montessori method is based on a number of core principles, including:

- Respect for the child: Montessori believed that children are capable and competent individuals who should be treated with respect. She believed that children should be given the freedom to learn at their own pace and in their own way.
- Individualized learning: Montessori recognized that every child is unique and should be provided with an individualized learning environment. She believed that children should be given the opportunity to explore and learn in ways that are meaningful to them.
- Prepared environment: Montessori believed that the environment plays a critical role in children's development. She created a prepared environment that is designed to support children's learning and independence.
- Hands-on learning: Montessori believed that children learn best by ng. She developed a variety of hands-on activities that are designed to help children develop their fine motor skills, problem-solving skills, and cognitive abilities.
- Self-directed learning: Montessori believed that children are natural learners who are capable of directing their own learning. She created a

learning environment that encourages children to explore and learn at their own pace.

Montessori Activities

There are a wide variety of Montessori activities that parents can use to implement the Montessori method at home. These activities are designed to help children develop in all areas, including cognitive, social, emotional, and physical.

Some of the most popular Montessori activities include:

- Practical life activities: These activities help children develop their fine motor skills and independence. They include things like pouring, scooping, sweeping, and folding clothes.
- Sensorial activities: These activities help children develop their senses and discrimination skills. They include things like sorting objects by size, shape, color, and texture.
- Language activities: These activities help children develop their language skills. They include things like reading, writing, and speaking.
- Math activities: These activities help children develop their math skills. They include things like counting, sorting, and measuring.
- Science activities: These activities help children develop their science skills. They include things like exploring nature, conducting experiments, and learning about the human body.

Montessori Materials

There are a variety of Montessori materials that parents can use to implement the Montessori method at home. These materials are designed to be self-correcting, which means that children can learn from their mistakes without the need for adult intervention.

Some of the most popular Montessori materials include:

- Pink tower: This is a set of 10 pink cubes that vary in size from 1 cm to 10 cm. Children can use the pink tower to develop their fine motor skills, spatial reasoning skills, and problem-solving skills.
- Brown stairs: This is a set of 10 brown prisms that vary in size from 1 cm to 10 cm. Children can use the brown stairs to develop their fine motor skills, spatial reasoning skills, and problem-solving skills.
- Red rods: This is a set of 10 red rods that vary in length from 10 cm to 1 m. Children can use the red rods to develop their fine motor skills, spatial reasoning skills, and problem-solving skills.
- Geometric solids: This is a set of 5 geometric solids (cube, sphere, cone, cylinder, and pyramid). Children can use the geometric solids to develop their spatial reasoning skills and problem-solving skills.
- Number rods: This is a set of 10 number rods that vary in length from 1 cm to 10 cm. Children can use the number rods to develop their math skills.

Tips for Parents


Here are some tips for parents who are implementing the Montessori method at home:

- Start slowly: Don't try to implement the Montessori method overnight. Start by introducing a few Montessori activities and materials into your home and gradually add more as your child gets older.
- Observe your child: Pay attention to your child's interests and needs.
 This will help you choose the right Montessori activities and materials for them.
- Be patient: Children learn at their own pace. Don't get discouraged if your child doesn't master a new activity right away. Just keep providing them with opportunities to learn.
- Be consistent: Try to provide your child with a consistent Montessori environment. This means having a designated space for Montessori activities and materials and setting aside time each day for your child to explore and learn.
- Don't be afraid to ask for help: If you're struggling to implement the Montessori method at home, don't be afraid to ask for help from a Montessori teacher or other experienced parent.

The Montessori method is a wonderful way to provide your child with a rich and stimulating learning environment. By implementing the Montessori method at home, you can help your child develop in all areas, including cognitive, social, emotional, and physical. With a little patience and effort, you can create a Montessori home that will provide your child with a lifelong love of learning.

Note: This article is for informational purposes only and should not be considered as professional advice. Parents should always consult with a

qualified Montessori teacher or other experienced professional before making any decisions about their child's education.



Montessori at Home: A Practical Guide for Parents

by Tara Greaney

Lending

★★★★ 4.5 out of 5

Language : English

File size : 5797 KB

Text-to-Speech : Enabled

Screen Reader : Supported


Enhanced typesetting : Enabled

Word Wise : Enabled

Print length : 124 pages



: Enabled



Unveiling the Enchanting Legends of Emelina Grace and Lady Igraine: A Tale of Love, Magic, and Timelessness

Emelina Grace: The Enchanted Forest Nymph In the depths of an ancient and mystical forest, where sunlight filtered through emerald leaves,...



What If Vietnam Never Happened: Foresight and Hindsight in Graham Greene's The Quiet American

Published in 1955, Graham Greene's The Quiet American is considered a masterpiece of 20th-century literature. The story follows Thomas Fowler, a middle-aged British journalist,...