
The Human Guide to Serving Our Feline Overlords: A Comprehensive Guide to Feline Etiquette

As humans, we have a sacred duty to serve our feline overlords. These enigmatic creatures grace our homes with their presence, providing us with companionship, entertainment, and unconditional love. However, it is essential that we understand their unique needs and preferences in order to provide them with the best possible care. This comprehensive human guide to serving our feline overlords will guide you through the intricacies of feline etiquette, ensuring a harmonious and mutually beneficial relationship between human and cat.



The Crazy Cat Lover's Handbook: A human's guide to serving our feline overlords by Stella Rheingold

🚖 🚖 🚖 🚖 4.6 out of 5	
Language	: English
File size	: 2484 KB
Text-to-Speech	: Enabled
Enhanced typesettir	ng : Enabled
Lending	: Enabled
Screen Reader	: Supported
Print length	: 144 pages



Understanding Feline Body Language

Cats communicate primarily through their body language. By observing their posture, tail movements, and ear positions, you can gain valuable

insights into their mood and intentions. Here's a quick guide to some common feline body language signals:

- Erect tail: Confidence, alertness
- Tail twitching: Irritation, annoyance
- Tail down: Fear, submission
- Ears forward: Interest, attention
- Ears back: Fear, aggression
- Arched back: Fear, aggression
- Dilated pupils: Excitement, fear
- Constricted pupils: Relaxed, sleepy

Decoding Feline Meows

Meows are an essential form of communication for cats. While the exact meaning of a meow can vary depending on the context, there are some general patterns that can help you understand what your cat is trying to say:

- Short, single meow: Greeting, attention-seeking
- Long, high-pitched meow: Distress, hunger
- Low, rumbling meow: Contentment, affection
- Trilling meow: Excitement, happiness
- Chirping meow: Greeting, friendly approach

Creating a Cat-Friendly Environment

Providing your feline overlord with a comfortable and stimulating environment is crucial for their well-being. Here are some key elements to consider:

- Provide plenty of vertical space: Cats love to climb and perch on high places to survey their surroundings.
- Create hiding places: Cats feel safe and secure when they have places to hide away.
- Offer scratching posts: Scratching is an essential behaviour for cats, so providing them with a dedicated scratching post will help protect your furniture.
- Provide ample litter boxes: Cats are notoriously clean animals, so having multiple litter boxes available will encourage them to use the toilet regularly.
- Keep the environment clean: Cats are sensitive to smells, so it's important to keep their living space clean and free of any strong odours.

Feeding Your Feline Overlord

A balanced diet is essential for your cat's health and well-being. Follow these guidelines to ensure your feline companion is getting the nutrients they need:

- Choose high-quality cat food: Look for cat food that is specifically formulated for your cat's age, activity level, and health needs.
- Feed your cat a regular schedule: Cats prefer to eat small meals throughout the day, so it's best to feed them two to three times a day.

- Provide fresh water: Cats need access to fresh water at all times.
- Avoid human food: While some human foods are safe for cats, it's best to avoid giving them table scraps as this can upset their stomach.

Grooming Your Feline Overlord

Regular grooming is essential for maintaining your cat's health and appearance. Here are some tips for keeping your feline companion looking and feeling their best:

- Brush your cat's fur regularly: Brushing helps remove loose hair, dirt, and dander, and prevents matting.
- Trim your cat's nails: Long nails can be painful for cats and can also cause damage to furniture and carpets.
- Clean your cat's ears: Earwax can accumulate and cause infection, so it's important to clean your cat's ears regularly with a cotton ball moistened with ear cleaning solution.
- Bathe your cat as needed: Most cats don't require frequent bathing, but if your cat gets dirty or has a skin condition, you may need to bathe them.


Playing with Your Feline Overlord

Play is an essential part of a cat's life. It provides both physical and mental stimulation and helps to build a strong bond between you and your cat. Here are some tips for playing with your feline companion:

 Choose appropriate toys: Cats are attracted to toys that mimic their natural prey, such as mice, birds, and feathers.

- Play regularly: Aim to play with your cat for at least 15-20 minutes each day.
- Vary the play routine: Don't stick to the same toys or games every time you play. Offer your cat a variety of activities to keep them interested.
- Let your cat win: Sometimes, it's fun to let your cat catch the toy or win the game. This will help to build their confidence and trust.


Serving our feline overlords is a rewarding and fulfilling experience. By understanding their unique needs and preferences, we can provide them with the best possible care and establish a harmonious relationship that will last a lifetime. Remember, when in doubt, always defer to the wisdom of your feline overlord. After all, they know best.



The Crazy Cat Lover's Handbook: A human's guide to serving our feline overlords by Stella Rheingold

🚖 🚖 🚖 🚖 4.6 out of 5	
Language	: English
File size	: 2484 KB
Text-to-Speech	: Enabled
Enhanced typesetting	: Enabled
Lending	: Enabled
Screen Reader	: Supported
Print length	: 144 pages





Unveiling the Enchanting Legends of Emelina Grace and Lady Igraine: A Tale of Love, Magic, and Timelessness

Emelina Grace: The Enchanted Forest Nymph In the depths of an ancient and mystical forest, where sunlight filtered through emerald leaves,...



What If Vietnam Never Happened: Foresight and Hindsight in Graham Greene's The Quiet American

Published in 1955, Graham Greene's The Quiet American is considered a masterpiece of 20th-century literature. The story follows Thomas Fowler, a middle-aged British journalist,...